

## TAD – EL84-STR REDBASE High Performance Audio Power Pentode

With the **TAD EL84-STR REDBASE**, we have combined the best of both worlds: -we chose the thickest glass option for the most robust construction, like the Russian EL84M

-for the best sonic results, we chose the most promising cathode and plate material to achieve a superior tonal quality

Finally, we added the gold grid wire to limit stray characteristics and to improve overall reliability. The result is the best EL84 of current production. No compromise!

Due to its diameter of 22.5mm, the **TAD EL84-STR REDBASE** does <u>not</u> fit into older Marshall DSL401 and UK made VOX AC15 TBX amplifiers.



#### **Characteristics**

Heater:	Min.	Nom.	Max.	
Voltage (AC or DC)	5.8	6.3	6.7	V
Current			ca. 0,78	ВА
Cathode:	Oxide	e-coated,	unipoten	tial
Cathode-to-heater potential, max.			100	) V
Direct interelectrode capacitances, max.***				
Grid no.1 to cathode			11.8	pF
Grid no.1 to anode			0.6	рF
Anode to cathode			6.5	рF
Grid no.1 to heater			0.3	pF
				_

vertical operation preferred
noval, 9-pin
77 mm (3.03 in.)
70 mm (2.76 in.)
22.5 mm (0.89 in.)
Convection
21 g (0.74 oz.)

\*\*\*Without external shielding, nominal values

# AF Power Amplifier Maximum ratings

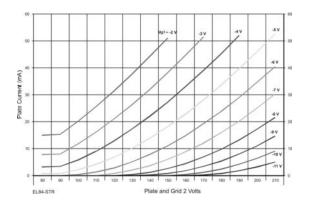
Maximum ratings	
DC plate voltage	400 V
Grid no.2 DC (screen) voltage	300 V
Grid no.1 (control) voltage	- 100 V
DC cathode current	65 mA
Plate dissipation	12 W
Grid no.2 DC (screen) dissipation	2 W
Grid no. 1 Resistor fixed bias	<300kΩ
Grid no. 1 Resistor automatic bias	<300kΩ

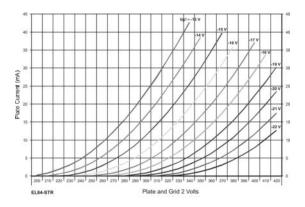
#### **Typical Operation**

AF Power Amplifier, Class A1 (single tube)	
Plate Voltage	250 V
Grid 2 Screen Voltage	250 V
Grid 1 Control Voltage*	-7.3 V
Zero Signal Plate Current	48 mA
Zero Signal Grid 2 Screen Current (avg)	4.9 mA
Load Resistance	5200 Ohms
Transconductance (nominal)	9500 mS
Output Power at 10% distortion	5.0 W

<sup>\*</sup> Approximate Value (set to zero signal plate current)

### Typical Performance EL84-STR REDBASE Curves

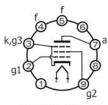




#### **Outline View**



#### Bottom View Octal Base Connections



free pins not to be connected externally

